TestHorse

Certified IT practice exam authority

Accurate study guides, High passing rate! Testhorse provides update free of charge in one year!

Exam: HP0-D06

Title: Implementing HP

Converged Infrastructure

Solutions

Version: Demo

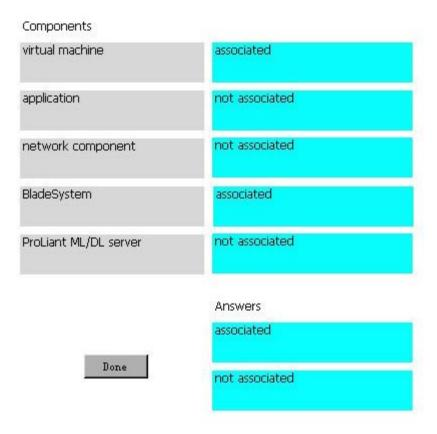
1.

Indicate the components with which a logical server can be associated.

virtual machine place here application place here network component place here BladeSystem place here ProLiant ML/DL server place here Answers associated not associated

Answer:

Indicate the components with which a logical server can be associated.



- 2. A customer has a Central Management Server (CMS) running Insight Manager 7. What must be done to proceed with the installation of HP Insight Dynamics VSE?
- A. Upgrade to Rapid Deployment Pack 3.7 or later.
- B. Install Virtual Connect Enterprise Manager (VCEM).
- C. Upgrade the server to HP Systems Insight Manager 5.3 or later.
- D. Nothing more needs to be done. The installation can proceed without modification.

Answer: C

- 3. What must you do to prepare the ports before stacking Virtual Connect Ethernet Modules?
- A. You must define the root port.
- B. You must designate a port as a stacking port.
- C. You must define upstream and downstream neighbors.
- D. You do not need to do anything because configuration is automatic.

Answer: D

The safer, easier way to help you pass any IT exams.

4. Which statement is true about full virtualization?

A. It can be implemented completely only by using virtualization software.

B. It can be implemented only by using virtualization software with HP Integrity VT processor

assistance.C.It can be implemented completely either with virtualization software or with processor

virtualization assistance (AMD-V, Intel VT-x).

D. It is implemented in most operating systems at a basic level and special features require virtualization

software assistance.

Answer: C

5. Which key components are used to build a Virtual Connect infrastructure? (Select three.)

A. Virtual Connect Supervisor

B. Virtual Connect Ethernet modules

C. Virtual Connect Pass Thru modules

D. Virtual Connect Manager


E. Virtual Connect Switch Manager

F. Virtual Connect Fibre Channel modules

Answer: BDF


6.

Click on the location where the Virtual Connect Ethernet Module must be placed in the HP BladeSystem c3000 Enclosure.



Answer:

Click on the location where the Virtual Connect Ethernet Module must be placed in the HP BladeSystem c3000 Enclosure.



7. What must be done in order to configure Virtual Connect and enclosure bay IP addressing (EBIPA) correctly? (Select two.)

A. The Onboard Administrator and all Virtual Connect modules must be in the same IP subnet.

B. The Onboard Administrator must be in an IP subnet different from that where all Virtual Connect

modules

reside.

C. Virtual Connect Ethernet modules and Virtual Connect Fibre Channel modules must be in different IP

subnets.

D. The Onboard Administrator IP address must be set properly before changing the IP addresses of the

Virtual Connect modules.

E. The IP addresses of the Virtual Connect modules must be set properly before changing the Onboard

Administrator IP address.

Answer: AD

8. How many c-class enclosures are manageable when running HP Virtual Connect Enterprise Manager

1.30 or later?

A. 100

B. 200

C. 400

D. 800

Answer: D

9. How many c-class enclosures are manageable by one Virtual Connect domain when running HP Virtual

Connect Enterprise Manager 1.30 or later?

A.1

B. 2

C. 4

D. 8

Answer: C

10. Which access methods are provided by HP Systems Insight Manager? (Select two.)

A. HP Server Management GUI

- B. Server Management and Scripting Utility
- C. command line interface for local or serial access
- D. browser-based GUI
- E. command line interface for network access

Answer: DE